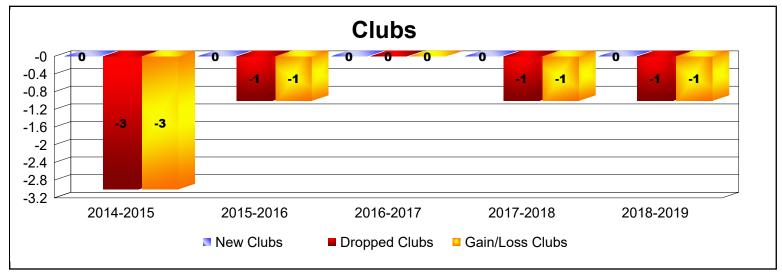
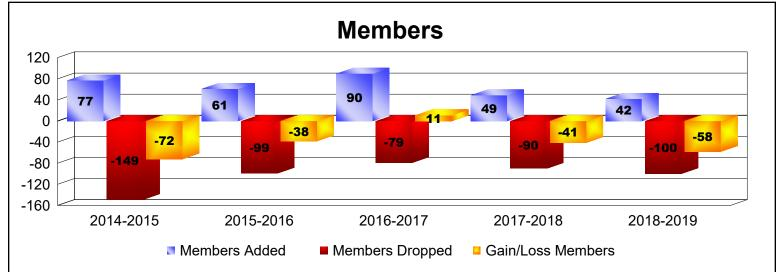
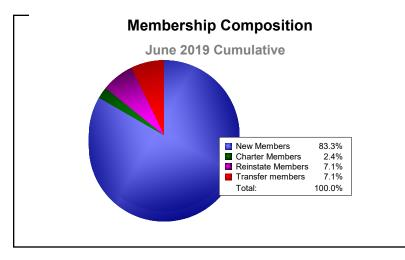
District 40 S

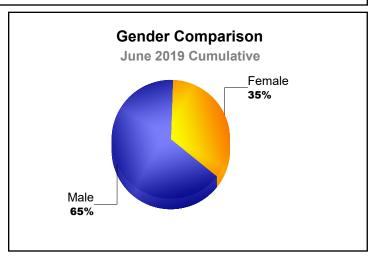
As of June 2019 Cumulative

Year	New Clubs	Dropped Clubs	Gain/ Loss Clubs	New Members	Charter Members	Reinstate Members	Transfer Members	Total Member Added	Total Members Dropped	Gain/ Loss Members
2014-2015	0	-3	-3	67	0	2	8	77	-149	-72
2015-2016	0	-1	-1	54	0	3	4	61	-99	-38
2016-2017	0	0	0	80	0	5	5	90	-79	11
2017-2018	0	-1	-1	45	1	0	3	49	-90	-41
2018-2019	0	-1	-1	35	1	3	3	42	-100	-58
Average	0	-1	-1	56	0	3	5	64	-103	-40









MBR0065 Page 1 of 1 10/23/2019 1:29:24PM